



### Semi-automatic screw machine

Yuyao Zhiheng Automation Equipment Co.,Ltd is a company specializing in production and operation of the following equipment: Sealing ring automatic assembly machine, Valve element automatic assembly machine, Electric toothbrush automatic assembly machine, Automatic screwing machine, Automatic riveting contact machine, Automatic riveting press, Automatic pin inserting machine, Automatic soldering machine, Tin furnace, Automatic welding machine, Transformer ultrasonic testing machine, Sintering and welding machine for transformer silicon steel sheet, Automatic assembly line, Non-standard automatic assembly machine, etc. We have a professional and technical team with rich experience in the field of automation. We can provide tailor-made automation solutions for your company. We have accumulated years of R&D and manufacturing experience in the manufacturing industries of faucet spools, electric toothbrushes, small appliances, auto parts, switches, relays, transformers, hardware, etc. We have been able to provide a complete set of industry-specific equipment ranging from parts assembly to semi-finished products and finished products inspection. Our company is located in Fanglianggiao road, Yaobei Industrial Zone, Yuyao City, Ningbo City, Zhejiang Province, China. We have established a long-term cooperative relationship with many companies base on the principle of customer first and integrity first. We sincerely welcome friends from all walks of life to visit, inspect and negotiate business.

#### Introduction of Semi-automatic screw machine

Yuyao Zhiheng Automation Equipment Co.,Ltd is China manufacturer & supplier who mainly produces Assembly machine, Auto-Screwdriver machine and Riveting machine with more than ten years of experience. This Semi-automatic screw machine is Used to Screw all kinds of products. The machine automatically screwing for the product. Automatic feeding screws. And with detection function, automatic blanking of good and bad products. The Semi-automatic screw machine is suitable for the manufacturers of all kinds of products that need to be screwed.


























Parameter (Specification) of Semi-automatic screw machine:

## Features,

- 1, Manual feeding parts.
- 2, Automatic feeding screw.
- 3, Automatic screwing.
- 4, Manual blanking.

#### Specification,

Power supply: AC220V/50HZ Air pressure: above 0.6Mpa Yield: 1000-1200PCS/ hour

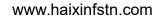
### Custom-made machines for your reference:

Automatic assembly machine for handles Automatic assembly machine for electrical pen Automatic assembly machine for Lip pomade Automatic assembly machine for bead transport Automatic assembly machine for spark lighter Automatic assembly machine for tool head Automatic assembly machine for sleeve spring Automatic assembly machine for white rod seal ring Automatic assembly machine for white rod of sanitary ware Automatic assembly machine for electric toothbrush head Automatic assembly machine for toothbrush small motor drive shaft Semi-automatic assembly machine for toothbrush head Automatic assembly machine for toothbrush head casing Automatic machine of marking tester for toothbrush charging base Automatic assembly machine for thermometer Automatic machine for thermometer test Automatic assembly machine for medical single-phase valve Automatic machine for riveting contact Automatic assembly machine for pin inserting Automatic machine for ultrasonic Automatic machine for transformer welding Semi-automatic machine for screwing Automatic assembly machine for temperature controller Assembly riveting machine of automobile seat belt Automatic machine for hair drier switch insert



Automatic inserting assembly machine etc.

Pictures of Parts assembled:







































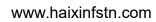








Pictures of Our Factory:











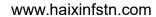





















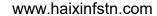














# Payment and terms:

1,DELIVERY TERMS: FOB NINGBO / SHANGHAI.

2,TERMS OF PAYMENT: TT 50% DEPOSIT AND 50% PAID BEFORE SHIPMENT.

3,DELIVERY TIME: 65DAYS AFTER RECEIVED 50% DEPOSIT.

# **SERVICE**

1, Training how to instal the machine. Training how to use the machine.

- 2, 1year warranty, not including wearing parts, and human damage is not included.
- 3, If the problem can't be solved through video and phone, engineers available to servise machinery overseas.